

COMPACT PLATFORM & EXCEPTIONAL BEAM FOR DEMANDING APPLICATIONS

Our highly engineered components and subsystem solutions - paired with deep expertise in advanced photonics - make us the global technology partner of choice for advanced industrial OEMs and system integrators. Drawing on a wealth of technical and application experience from our ARGES and Laser Quantum engineering teams, we have developed Dart, a picosecond laser solution with reliable, repeatable operation to ensure precision in a multitude of applications.



Dart offers a leading design for a range of precision processing and microelectronic applications with multiple power levels, wavelengths and pulse parameters available. Each laser delivers excellent beam quality with the M² close to the diffraction limit and near-perfect beam roundness.



Diverse array of materials

- Medical devices copper, aluminium, steel, plastics
- Fuel injection nozzles (stainless) steel
- E-mobility & battery manufacturing copper, aluminium, active materials
- Semiconductors silicon, PCBs, ceramics, wafers
- Printed & flexible circuit boards polyimide, polyester, polyethylene, flexible copper, silver paste
- Flat panel displays brittle materials: sapphire, glass, ITO, TO
- Solar cells layers/coatings: mono-,



CONFIGURED FOR OFM USERS

Ease of integration

- Streamline integration with single supplier for laser and scanning subsystems
- Compact footprint provides flexibility when integrating into machines
- Accurate output beam boresight aids alignment and first-time installation
- Ruggedized design for reliable pointing stability and precise positioning

High quality cutting and drilling

- Beam circularity, typically across 2 Rayleigh lengths, ensures clean material processing
- Reproducible beam characteristics from laser to laser ensures laser processing consistency

Flexible, versatile processing engine

 Range of laser characteristics to optimize for a diverse array of materials and processing speeds

Minimal downtime

- Design features to extend periods between servicing
- Remote monitoring to troubleshoot and anticipate preventive maintenance

Characteristic	Specification			
Central Wavelength	1064 nm	532 nm	1064 nm	532 nm
Average Power	45 W @ 1000 kHz	25 W @ 300kHz	10 W @ 1000 kHz	4 W @ 300 kHz
Repetition Rate	Single Pulse - 15 MHz			
Average Power Stability (1σ, 8 hours)	<1% RMS			
Beam Diameter	3.0 mm			
Beam Divergence	<1 mrad			
Beam Circularity ¹	>93%			
Beam Quality (M²)¹	<1.20			
Boresight Accuracy	<0.5 mm (Lateral) <2 mrad (Angular)			
Pulse Energy (Single Pulse)	300 μJ (100 kHz)	120 μJ (200 kHz)	50 μJ (100 kHz)	20 μJ (200 kHz)
Pulse Energy (5x Pulse Burst, 100 kHz)	420 μJ	250 μJ	90 μJ	On Request
Pulse Duration	typ. 8 ps			
Polarization	>100:1 Vertical or Horizontal, Depending On Mounting Orientation			
Seeder Repetition Rate	30 MHz (33 ns Pulse Spacing)			
Environmental				
Warm-up Time (Cold Start)	<20 min			
Warm-up Time (Warm Start)	<5 min			
Temperature Range (Operation)	15 - 35°C			
Temperature Range (Storage)	0 - 60°C			
Maximum Humidity	0 - 90% Non-condensing			
Physical ²				
Dimensions	570 mm x 360 mm x 180 mm			
Weight	40 kg			
Cooling				
Max Heat Load	<900 W typ 600 W	<900 W typ 600 W	<700 W typ 400 W	<700 W typ 400 W
Coolant Temperature	25°C (+/- 0.5°C)			
Minimum Flow Rate	5 l/min			
Power Supply Unit				
Electrical Supply	100 to 230 V AC 50 to 60 Hz 2.5 kW			
Dimensions	2U 19" rack			

Notes:

All specifications are subject to change without notice. Latest revision 11/5/2021.

¹Measured using ISO 11146 standard

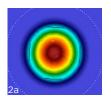
²Safety shutter according to EN ISO 13849 performance level e



Dart offers both performance and reliability in an architecture that integrates easily into customer machines. Figure 1 is a top-level schematic of the laser and details the adjustable functions that control the laser parameters. Precision design features result in both high-quality beam characteristics and reproducibility from laser to laser.

BEAM PROFILE

Reproducible beam circularity is a leading feature of Dart. Figure 2 demonstrates typical beam profiles, highlighting the excellent beam roundness and the M² close to the diffraction limit. Figure 3 demonstrates how the circularity of the beam is maintained across ±2 Rayleigh lengths, typically.






Figure 2a: Beam profile for 1064 nm, 300 kHz at the focus Figure 2b: Beam profile from 532 nm, 300 kHz at the focus

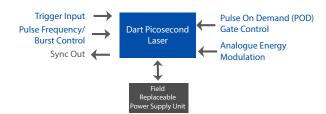


Figure 1: Schematic of the Dart laser including the adjustable functions. The system controller is an integrated part of the laser head.

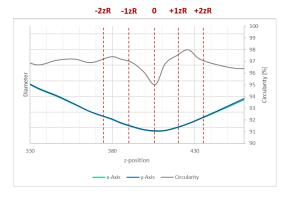


Figure 3: Typical results from 1064 nm 45 W laser showing percentage beam circularity (grey) at either side of the focus on the z-axis. The red dotted lines indicate the positions of the Rayleigh lengths out to ±2 zR. The blue and green lines show the beam diameter for both the x-and y-axis.

TYPICAL PERFORMANCE CHARTS

Dart typically operates in the range of 8 ps and has control electronics enabling variation of repetition rates from single pulse to 15 MHz. Power and pulse energy are important factors in ensuring high throughput and precision processing. The charts below show typical power vs. repetition frequency and pulse energy vs. repetition frequency for the 1064 nm and 532 nm picosecond Dart laser.

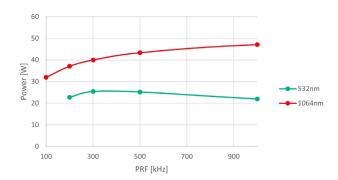


Figure 4: Power vs. repetition frequency for 1064 nm and 532 nm picosecond lasers

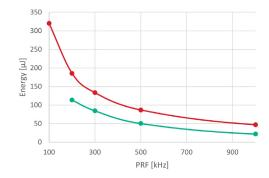
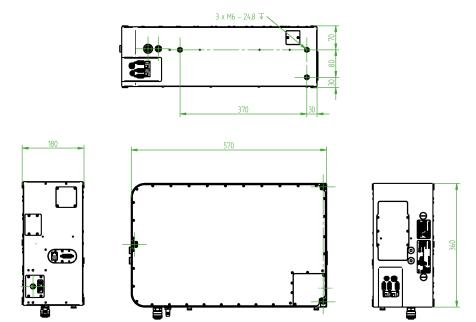


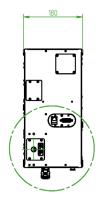
Figure 5: Pulse energy vs. repetition frequency for 1064 nm and 532 nm picosecond lasers



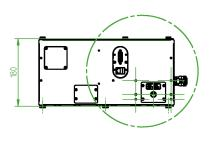


VERTICAL MOUNTING

HORIZONTAL MOUNTING



Polarization "horizontal"



Polarization "vertical"

CONTACT US

Americas & Asia Pacific

Novanta Headquarters 125 Middlesex Turnpike Bedford, MA 01730

P +1-781-266-5700 info@laserquantum.com

Europe, Middle East, Africa

Novanta Europe GmbH Division Synrad Europe Parkring, 57-59 D-85748, Garching, Germany

P +49-89-31-707-0 info@laserquantum.com

China

Synrad China Sales and Service Center Unit C, Ting Wei Industrial Park Liufang Road, Baoan District, Shenzhen Guangdong, PRC 518133

P +86-755-8280-5381 Photonics.China@Novanta.com

Japan

Novanta Japan Corporation 4666 Ikebe-cho Tsuzuki-ku Yokohama Kanagawa 224-0053 Japan

P +81-3-5753-2460 Photonics.Japan@Novanta.com



www.novanta.com