IntroFloGas Regulator



PRODUCT OVERVIEW

IntroFlo's IM-C Series gas regulator range provides class-leading pressure control for gas distribution and transmission applications.

Each IM-C valve features an innovative cartridge insert and uses patented piston control system. The unique design employs a single piston instead of a diaphragm, increasing reliability and reducing maintenance costs. Regulators can be serviced in-line, reducing associated costs.

IntroFlo's IM-C gas regulators are redefining performance in energy engineering.

FEATURES AND BENEFITS

- Single moving part minimises maintenance.
- Extremely accurate pressure and flow control.
- No stem to minimise failure points.
- Piston controlled no diaphragm.
- Robust and reliable.
- Top entry design for easy in-line service.

APPLICATIONS

Max. inlet pressure	103.4 bar/1500 psi
Outlet pressure range	Up to 102 bar/1480 psi ¹
Temperature range	-10°C to 60°C/-14°F to 140°F ²
Leakage	ANSI/FCI 70-3: CLASS VI
Lock-up class	SG5
Accuracy class	Down to AC1
Ports	1/4"NPT

For use with all clean, dry gases. Not for use as a safety device.

- ^{1.} Dependent on pilot valve. It is recommended that the IM-C.
- Regulator be used with the IntroFlo range of pilot regulators

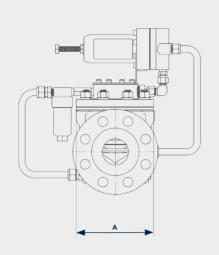
 2. Extended temperature range on request.

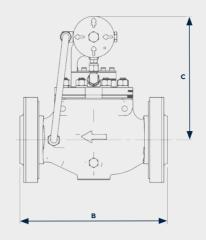
PERFORMANCE AND SIZING

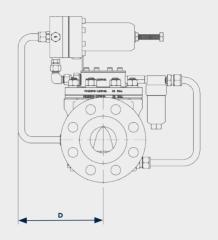
IM-C SERIES	C _v	C _g	K _v	K _g
2"/DN050	56	1566	48	1647
3"/DN080	129	3580	111	3765
4"/DN100	169	4783	146	5031
6"/DN150	351	10180	303	10707

IM-C Series Regulators are available in DN050-DN150(2"-6") in classes 150-600 as above.









KEY DIMENSIONS (mm/in)*

NOMINAL DIAMETER	CARTRIDGE DIAMETER (A)	LENGTH* (B)	HEIGHT (C)	WIDTH (D)	WEIGHT (kg/lb)
2"/DN050	152mm/4.2"	286mm/11.25"	240mm/9.4"	260mm/10.2"	15/33
3"/DN080	194mm/7.6"	337mm/13.25"	265mm/10.4"	290mm/11.4"	58/128
4"/DN100	220mm/8.7"	394mm/15.5"	295mm/11.6"	290mm/11.4"	99/218
6"/DN150	280mm/11"	508mm/20.0"	340mm/13.4"	310mm/12.2"	150/330

^{*}Lengths and weights for ASME Class 600, Length (B) to ISA-75.08.01-2016.

SIMPLE INSTALLATION



CONSTRUCTION MATERIALS

COMPONENTS	MATERIALS
Actuator and cartridge	Stainless steel 316
Flanges and body	Cast carbon steel WCC
Seals and soft parts	FKM**
Pilot	Stainless steel 316L (in gas contact) Aluminium 6082-T6
Trim and fittings	Stainless steel 316L

 $[\]hbox{**Alternative materials available on request.}$



Reimagining valve technology together:







Armytage Road Brighouse United Kingdom HD6 1QF

E introflo@kentintrol.com
W www.kentintrol.com